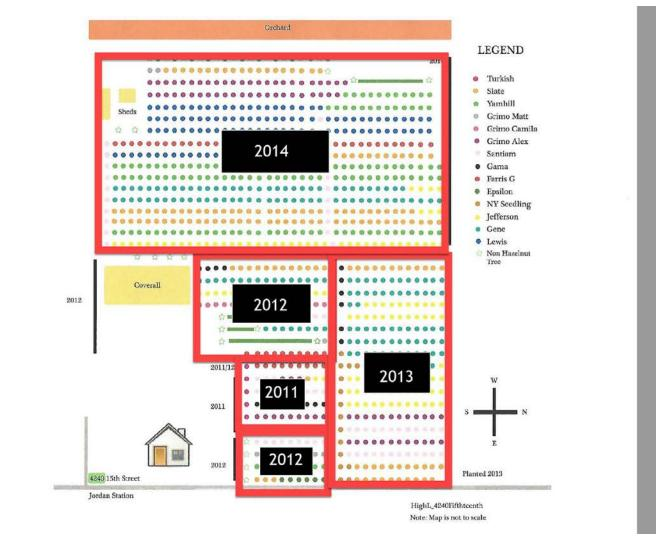
Real Results from an Ontario Grower - Les High

Facts:

- 1200 Trees
- Approximately 8 acres
- Planted in 2011, 2012, 2013 and 2014
- The majority were planted in 2014

| | Lbs per tree | Lbs (in shell) | Year |
|----------|--------------|----------------|------|
| | 0.42 | 500 | 2016 |
| | 0.63 | 750 | 2017 |
| | 1.25 | 1,500 | 2018 |
| | 4.17 | 5,000 | 2019 |
| estimate | 6.25 | 7,500 | 2020 |
| estimate | 8.33 | 10,000 | 2021 |
| estimate | 12.50 | 15,000 | 2022 |
| estimate | 16.67 | 20,000 | 2023 |



Real Results from an Ontario Grower - Les High

Direct Costs

- Operational Costs

Spring 2019




Elongated Catkins with Pollen




Blowing the pollen around...




2014 Planting



2014 Planting



Multi Stem (Shrub) vs Single Stem



2019 Pre Harvest



Ready to go for 2019 Harvest



Harvesting...



Harvesting...



Early Varieties



Later Varieties



The end result...

